IARJSET



International Advanced Research Journal in Science, Engineering and Technology Impact Factor 8.066 $\,$ pprox Peer-reviewed & Refereed journal $\,$ pprox Vol. 12, Issue 4, April 2025

DOI: 10.17148/IARJSET.2025.12455

SECURE LINKER: ENSEMBLE-DRIVEN MALICIOUS URL DETECTION FOR SAFER WEB NAVIGATION

Y. Anusha¹, G. Saranya², K. Misrutha³, K.L. Harshitha⁴, D. Naga Anusha⁵

Assistant Professor, Department of Computer Science & Engineering, Bapatla Women's Engineering College,

Bapatla, INDIA¹

B Tech, Computer Science & Engineering, Bapatla Women's Engineering College, Bapatla, INDIA²⁻⁵

Abstract: The rapid expansion of internet usage has led to an increase in cyber threats, especially through malicious URLs that host phishing pages, malware, or exploit kits. Traditional blacklisting methods are often inadequate due to the dynamic nature of these threats. This paper proposes Secure Linker, a system that utilizes ensemble learning techniques to detect malicious URLs with higher accuracy and resilience. The system combines multiple Machine Learning classifiers, leveraging their individual strengths to make more reliable predictions. Experimental results show that ensemble methods outperform individual models in terms of accuracy, precision, recall, and overall robustness.

Keywords: Malicious URL, Machine learning, Phishing, Spamming, Malware, Spoofing.

I. INTRODUCTION

The internet is a primary vector for cyber-attacks, many of which are initiated through malicious URLs. These URLs can lead users to phishing sites, trigger malware downloads, or exploit browser vulnerabilities. Detecting these URLs in realtime is a critical challenge. Traditional methods, like blacklists and signature-based detection, often fail to detect newly generated or obfuscated malicious URLs. Machine learning offers a dynamic and adaptable approach, but no single model can consistently perform well across all scenarios. This paper introduces *SecureLinker*, a malicious URL detection system based on ensemble learning, which combines multiple machine learning models to achieve improved performance.

The Covid 19 has a great impact on the growth of online businesses such as e-banking, e-commerce, and social networking. Unfortunately, the technological advancements accompany state of the art techniques to exploit users. Such attacks generally include malicious websites that steal all kinds of private information that a hacker can exploit. In Malicious URL detection, traditional classification techniques like blacklisting [1], regular expression [2], and signature matching [3] approaches are challenged because of huge data volume, patterns changing over time, and complicated relationship among features. Inevitably, several malicious sites do not seem to be blacklisted. As any file on a computer is to be found by giving its filename, similarly, URL can be used to trace any website. It is the address of a resource on the WWW. Each URL has two main components. The first is Protocol. For URL https://www.google.com, the protocol identifier is HTTPS. Hypertext Transfer Protocol Secure (HTTPS) which is used to fetch hypertext documents. Other protocols include File Transfer Protocol (FTP), Domain Name System (DNS) etc. The second is Resource identifier. For URL https://www.google.com, the resource name is www.google.com. The resource identifier is the address of a webpage on the internet. The proposed work in this paper considers the identification of bad URLs and examines the evaluation metrics of various Machine Learning classifiers [4].



IARJSET



International Advanced Research Journal in Science, Engineering and Technology

Impact Factor 8.066 $\,\,st\,$ Peer-reviewed & Refereed journal $\,\,st\,$ Vol. 12, Issue 4, April 2025

DOI: 10.17148/IARJSET.2025.12455

The best classifier is used to detect malicious URLs from the openphish [6] website. The remaining paper is divided into the following sections. Section II describes the URL classification. Section III introduces the machine learning classification techniques used for solving it. The Dataset visualization is given in Section IV. Section V explains the experimental results achieved. Section VI gives the conclusion.

II. RELATED WORK

Several machine learning approaches have been proposed for malicious URL detection:

- SVMs, Decision Trees, and Naive Bayes classifiers have been widely used.
- Deep learning methods have shown promise but are resource-intensive.
- Ensemble methods like Random Forests and Gradient Boosting have been explored for robustness.

However, limited work focuses on optimizing ensemble combinations specifically for real-time URL threat detection.

III. METHODOLOGY

Dataset

-Public datasets such as URLhaus, PhishTank, or Kaggle Malicious URLs Dataset are used. -Features extracted include: URL length, domain age, presence of suspicious keywords, use of HTTPS, number of subdomains, etc.

***** Feature Engineering

-Extract lexical, host-based, and content-based features.

- -Apply normalization and dimensionality reduction (e.g., PCA).
- Base Learners

-Models used: Decision Tree, Logistic Regression, Naive Bayes, and Support Vector Machine (SVM).

- Ensemble Model
 - -Techniques used:
 - -Bagging: Random Forest.
 - -Boosting: XGBoost, AdaBoost.

-Stacking: Combines all base learners with a meta-classifier (e.g., Logistic Regression).

IV. IMPLEMENTATION

URL has been used and misused a lot to exploit the vulnerability of the user. This paper focusses on classification of any URL as benign or malicious. Furthermore, it compares the results of the multiple machine learning classification techniques such as Logistic Regression (LR), Stochastic Gradient Descent (SGD), Random Forest (RF), Support Vector Machine (SVM), Naive Bayes (NB), K-Nearest Neighbours (KNN), and Decision Tree (DT). The best performing classifier is used to detect malicious websites from the OpenPhish website. The proposed framework has five stages:

- Data Cleaning and Extraction: Pre-processing includes extraction of additional features, Normalization Data Collection: A labelled dataset of malicious and benign websites is collected from the Kaggle repository [5]. Encoding of categorical values, Standardization of values and handling of missing data.
- Model Training: Sklearn python library is used for training the model using different machine learning techniques such as Logistic Regression (LR), Stochastic Gradient Descent (SGD), Random Forest (RF), Support Vector Machine (SVM), Naive Bayes (NB), K-Nearest Neighbours (KNN), and Decision Tree (DT) on 80% of the data.
- Model Testing and Optimization: Trained model is tested on the remaining 20 % of the data. Hyperparameters are tuned to increase accuracy, precision, and recall.
- Model Comparison: The machine learning classification techniques are compared based on evaluation metrics.

V. CLASSIFICATION TECHNIQUES

Classification [7] is a machine learning process of categorizing the given data into a set of classes. Data can be in both structured and unstructured format. The process includes pre-processing, training the model and categorizing data into given classes. The classes are also referred to as targets, categories, or labels. There are two types of classification namely Binomial Classification and Multi-Class Classification. Some of the key areas where classification is used are categorizing email spam or ham, classifying tweets as negative or positive sentiments, classifying different images such as fruits, animals, insects, and many more complex tasks.



International Advanced Research Journal in Science, Engineering and Technology

IARJSET

Impact Factor 8.066 $\,\,st\,$ Peer-reviewed & Refereed journal $\,\,st\,$ Vol. 12, Issue 4, April 2025

DOI: 10.17148/IARJSET.2025.12455

• **Logistic Regression:** Linear regression is a linear ML algorithm which is used for classification. In logistic regres- sion, the probabilities of possible classes are calculated using the sigmoid function. The sigmoid function is used because the range of the function is from 0 to 1. Logistic regression is used to understand the relationship between independent and dependent variables.

It is easy to implement and most computationally efficient algorithm among those compared in this paper. Logistic Regression can be used in the case of binomial classification. It assumes that the independent variables are uncorrelated. Figure 2 shows the LG model used.

from sklearn.linear_model import LogisticRegression
lr = LogisticRegression(max_iter=100)
lr.fit(X_train, y_train)
lr_y_pred = lr.predict(X_test)
Fig. 2. Logistic Regression

• Stochastic Gradient Descent: SGD in an iterative method for stochastically approximating gradient descent optimization. Its advantages include ease of implementation. It is computationally less expensive as well. Being a linear model, it does not handle the non-linear relationship between dependent and independent variables. It is sensitive to Standardization, Normalization and requires tuning of hyper-parameters. Figure 3 shows the SGD model used.

```
from sklearn.linear_model import SGDClassifier
sgd = SGDClassifier(n_jobs=-1)
sgd.fit(X_train, y_train)
sgd_y_pred = sgd.predict(X_test)
Fig. 3. Stochastic Gradient Descent
```

• Naive Bayes: Naive Bayes is a statistical classification model which is largely based on Bayes Theorem. It presumes that the independent variables have a very low correlation among them. Generally, Naive Bayes classifiers are linear models, but when Kernel density functions are passed to them, the models can even classify non-linear data with good accuracy. The main advantage of Naive Bayes is that its learning speed is greater than some of the more complex algorithms. It even requires lesser amount of data compared to other models. The disadvantage is lower accuracy compared to the other machine learning classifiers. Figure 4 shows the Gaussian model used.

```
from sklearn.naive_bayes import GaussianNB
nb = GaussianNB()
nb.fit(X_train, y_train)
nb_y_pred = nb.predict(X_test)
Fig. 4. Gaussian Naive Bayes
```

• **K-Nearest Neighbours:** K-Nearest Neighbours is a statis- tical model of classification. The data points in this model are classified based on the proximity of their neighbours. It is a type of non-parametric model. The number of neighbours is the main hyperparameter passed to the function. The advantages include optimal model that give good accuracy if trained with large data. It can handle noisy data as well. The cost of finding the optimized classification model is high because we must test the model for different values of k which is the number of neighbours. Figure 5 shows the classifier model with

K= 5.

from sklearn.neighbors import KNeighborsClassifier
knn = KNeighborsClassifier(n_neighbors=5, n_jobs=-1)
knn.fit(X_train, y_train)
knn_y_pred = knn.predict(X_test)
Fig. 5. K-Nearest Neighbours

• **Decision Tree:** Decision tree classifier constructs a tree for categorising data into classes by generating a set of rules. Splitting of a node in Decision tree is based upon information gain and entropy. Unlike Artificial Neural Networks which are like a black box, decision trees can be visualised and are easily understandable. Numerical and categorical type of data can be used in the Decision tree. Decision trees tend to overfit the data when it is trained too much. A completely different tree could be generated because of slight variations in the data. Figure 6 shows the Decision tree classifier used.



International Advanced Research Journal in Science, Engineering and Technology

Impact Factor 8.066 $\,\,st\,$ Peer-reviewed & Refereed journal $\,\,st\,$ Vol. 12, Issue 4, April 2025

DOI: 10.17148/IARJSET.2025.12455

• **Random Forest:** Random forest classifier belongs to a class of ensemble classifiers which fits numerous decision trees on various subsets of the data. The final model is based on the average of various trained decision trees. Generally, it performs better than decision trees and even solves the problem of overfitting. It cannot be used in real-time applications as it is computationally expensive to train random forest classifier. It is a complex algorithm to train as well. Figure 7 shows the random classifier model

• **Support Vector Machine:** SVMs are supervised learning algorithm for classification that predicts a hyperplane that categorises the data with the maximum margin. New data points are mapped by the side of the hyperplane they lie on. In case of very large data, it is memory efficient compared to other models as it trains on a subset of data. The algorithm does not perform well with a huge dataset that contains noisy data. Figure 8 shows the model.

VI. DATA VISUALIZATION

• **Data Collection:** An open-source labelled dataset consisting of 450,000 websites is collected from Kaggle repository for training and evaluating machine learning models. The data consists of two features: URL and label as shown in figure 9.

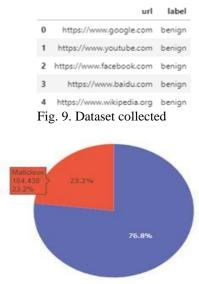


Fig. 10. Dataset analysis

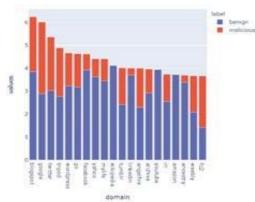
• 23.2% (104,438) of the complete data are malicious URL and the rest are benign URLs as shown in figure 10. The data set is visualized by grouping them. The top 20 domains grouped by domain name on a logarithmic scale is visualized in figure 11. Figure 12 and 13 give the top 20 domains grouped by subdomains and suffix respectively on a logarithmic scale.

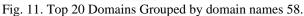


International Advanced Research Journal in Science, Engineering and Technology Impact Factor 8.066 ∺ Peer-reviewed & Refereed journal ∺ Vol. 12, Issue 4, April 2025

IARJSET

DOI: 10.17148/IARJSET.2025.12455





- **Feature Extraction:** Feature extraction [8] is the process of representing or augmenting features that make machine learning models perform better. It helps in dimensionality reduction facilitating faster processing. Most common approaches are Linear Discriminant Analysis and Principal Component Analysis
- The table I shows the list of features extracted for detecting malicious websites.
- The figure 14 gives the correlation between the dependent variables listed in table 1.
- The categorical features such as sub-domain, domain, suffix, and target are encoded to numbers, as a machine learning model cannot interpret text directly. The encoding technique used is a count encoder. In the target column, Malicious websites are set to 1 while benign websites are set to 0.

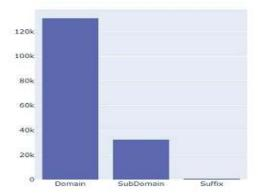


Fig. 12. Top 20 Sub Domains Grouped by subdomains

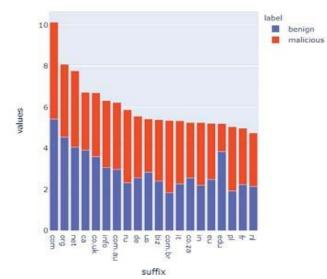


Fig. 13. Top 20 Sub Domains Grouped by Suffix

© <u>IARJSET</u>



International Advanced Research Journal in Science, Engineering and Technology Impact Factor 8.066 $\,$ pprox Peer-reviewed & Refereed journal $\,$ pprox Vol. 12, Issue 4, April 2025

IARJSET

DOI: 10.17148/IARJSET.2025.12455

I ABLE I					
LIST OF FEATURES EXTRACTED FOR DETECTING MALICIOUS WEBSITES					
	Features	Features			
	Suffix	Scheme length			
	URL length	Path length			
	Parameter length	Query length			
	Fragment length	Count of '-'			
	Count of '&'	Count of '?'			
	Count of '%'	Count of '.'			
	Count of digits	Count of			
	Count of digits	alphabets			

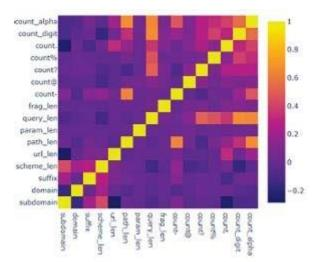


Fig. 14. Correlation between dependent variables

Feature Scaling is a technique to scale the data features in a fixed range. It is implemented during data pre- processing to handle high variance data. Without data scaling, machine learning model tends to give more importance to higher values and less to lower values. It is one of the most important and time-consuming steps of data pre-processing. The two of the most common techniques are:

Standardization: After applying standardization, the trans- formed data X has zero mean and unit variance.

σ

$$\underline{X1} = \underline{X} - \underline{\mu}$$

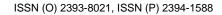
Normalization: In this technique, the values are rescaled in the range between 0 and 1.

$$X^{1} = \frac{X - X_{min}}{X_{max} - X_{min}}$$

VII. EXPERIMENTAL RESULTS

The large amount of data is divided using the 80-20 rule. Each of the model is trained on 80% of the data and tested on the remaining unseen 20% of the data. The GitHub project URL is found in the link [9]. The metrics that are used to evaluate the classification models:

- True Positive (TP): The model predicted True and it was True
- False Positive (FP): The model predicted True, but it was False
- True Negative (TN): The model predicted False and it was False
- False Negative (FN): The model predicted False, but it was True
- Accuracy: It is the ratio of true values among the total number of values examined.



IARJSET

International Advanced Research Journal in Science, Engineering and Technology

Impact Factor 8.066 $\,\,st\,$ Peer-reviewed & Refereed journal $\,\,st\,$ Vol. 12, Issue 4, April 2025

DOI: 10.17148/IARJSET.2025.12455

Accuracy =
$$TP + TN$$

 $\overline{TP + FP + TN + FN}$

Precision: It is the ratio of true values among the total number of values predicted as true. TP

Precision = TP + FP

Recall: It is the ratio of predicted true values and the total number of actual true values.

Recall = TP

TP + FN

F1-score: It is the harmonic mean of precision and recall.

F1 =2 Precision * Recall

Precision + Recall

Using the above metrics different models were trained and

tested. The Random Forest model gave the best results. The classification report after testing the trained Random Forest classifier on openphish data is shown in Figure 15.

support	fl-score	recall	precision	·
0	0.00000	0.00000	0.00000	0
6307	0.96190	0.92659	1.00000	1
6307	0.92659			accuracy
6307	0.48095	0.46329	0.50000	macro avg
6307	0.96190	0.92659	1,00000	weighted avg
	C ¹	1. 1 .	0 1 1 1	T: 15

Fig. 15. Openphish data classification report

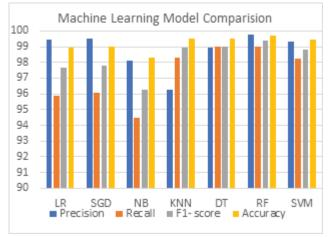


Fig. 16. Machine Learning Model Scores Comparison

Performance Comparison

- Ensemble models outperform individual models.

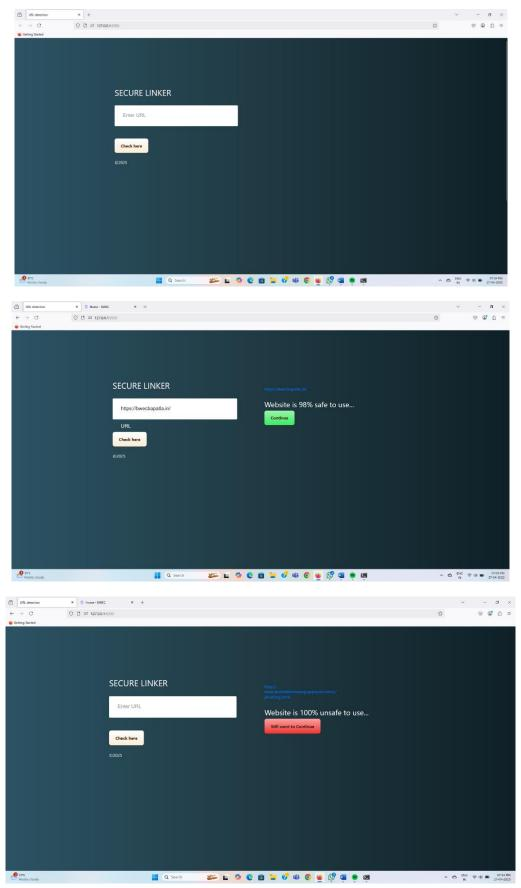
- Ensemble methods improve detection accuracy (~95%).

False Positive Rate

-Reducing false alarms while catching true malicious URLs.



International Advanced Research Journal in Science, Engineering and Technology Impact Factor 8.066 ∺ Peer-reviewed & Refereed journal ∺ Vol. 12, Issue 4, April 2025 DOI: 10.17148/IARJSET.2025.12455







International Advanced Research Journal in Science, Engineering and Technology

Impact Factor 8.066 $\,\,st\,$ Peer-reviewed & Refereed journal $\,\,st\,$ Vol. 12, Issue 4, April 2025

DOI: 10.17148/IARJSET.2025.12455

VIII. CONCLUSION

1. The final take away form this project is to explore various machine learning models, perform Exploratory Data Analysis on phishing dataset and understanding their features.

2. Creating this notebook helped me to learn a lot about the features affecting the models to detect whether URL is safe or not, also I came to know how to tuned model and how they affect the model performance.

3. The final conclusion on the Phishing dataset is that the some feature like "HTTTPS", "AnchorURL", "WebsiteTraffic" have more importance to classify URL is phishing URL or not.

REFERENCES

- [1]. Dhanalakshmi Ranganayakulu, Chellappan C., Detecting Malicious URLs in E-mail An Implementation, AASRI Procedia, Vol. 4, 2013, Pages 125-131, ISSN 2212-6716, https://doi.org/10.1016/j.aasri.2013.10.020.
- [2]. Yu, Fuqiang, *Malicious URL Detection Algorithm based on BM Pattern Matching*, International Journal of Security and Its Applications, 9, 33-44, 10.14257/ijsia.2015.9.9.04.
- [3]. K. Nirmal, B. Janet and R. Kumar, *Phishing the threat that still exists*, 2015 International Conference on Computing and Communications Technologies (ICCCT), Chennai, 2015, pp. 139-143, doi: 10.1109/IC-CCT2.2015.7292734.
- [4]. Frank Vanhoenshoven, Gonzalo Napoles, Rafael Falcon, Koen Vanhoof and Mario Koppen, *Detecting Malicious URLs using Machine Learning Techniques*, 978-1-5090-42
- [5]. F. Vanhoenshoven, G. Na'poles, R. Falcon, K. Vanhoof and M. Ko"ppen, *Detecting malicious URLs using machine learning techniques*, 2016 IEEE Symposium Series on Computational Intelligence (SSCI), Athens, 2016, pp. 1-8, doi: 10.1109/SSCI.2016.7850079.
- [6]. https://www.kaggle.com/xwolf12/malicious-and-benign-websites accessed on 27.01.2021https://openphish.com/ accessed on 27.01.2021
- [7]. Doyen Sahoo, Chenghao lua, Steven C. H. Hoi, *Malicious URL Detection using Machine Learning: A Survey*, arXiv:1701.07179v3 [cs.LG], 21 Aug 2019.
- [8]. Rakesh Verma, Avisha Das, What's in a URL: Fast Feature Extraction and Malicious URL Detection, ACM ISBN 978-1-4503-4909-3/17/03.

BIOGRAPHY



Yaramsetty Anusha working as Assistant Profrssor in Department of CSE, Bapatla Women's Engineering College. She completed her M.Tech in Computer Science Engineering from St Ann's College of Engineering, Chirala.



Gammadi Saranya B. Tech with Specialization of Computer Science and Engineering in Bapatla Women's Engineering College, Bapatla.



International Advanced Research Journal in Science, Engineering and Technology Impact Factor 8.066 ∺ Peer-reviewed & Refereed journal ∺ Vol. 12, Issue 4, April 2025 DOI: 10.17148/IARJSET.2025.12455

Katikala Misrutha B. Tech with Specialization of Computer Science and Engineering in Bapatla Women's Engineering College, Bapatla





Kollapudi Lakshmi Harshitha B. Tech with Specialization of Computer Science and Engineering in Bapatla Women's Engineering College, Bapatla



Darisa Naga Anusha B. Tech with Specialization of Computer Science and Engineering in Bapatla Women's Engineering College, Bapatla